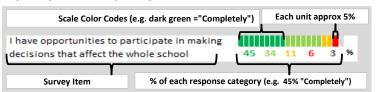
LEARN CHTR MIDDLE SCHOOL

MY VOICE, MY SCHOOL Parent/Guardian Survey 2014 Report

HOW TO READ THIS REPORT



MEASURE SCORES

• Scores are calculated by aggregating the response items in that measure, giving more weight to those reponse items that are harder to agree with.

· Because schools are compared to other schools in the district, performance may be labeled "weak" despite having a majority of positive responses to individual items.

SCORE SCALE 80-100 VERY STRONG STRONG NEUTRAL WFAK


0-19 VERY WEAK

RESPONSE RATE

My School's Response Rate 30%

- Results not reported for schools with a response rate less than 30%
- Results not reported for subgroups of less than 10; however, subgroup responses are included in school's aggregate ("All") results.
- · Response rate estimated by dividing the school's April 2014 enrollment by total number of children parents report having at the school.

SURVEYED PARENT RACE



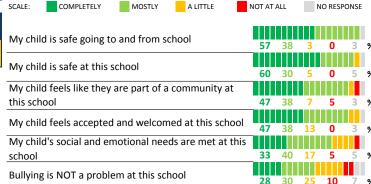
SCHOOL RECOMMENDATION

My School's Average Score

7.5

SCHOOL SAFETY

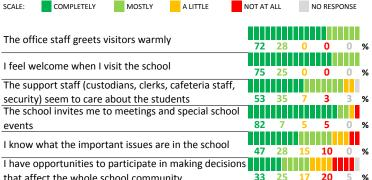
How much do you agree with the following statements about your child's school?



SCHOOL COMMUNITY

My School's Score	49	NEUTRAL
-------------------	----	---------

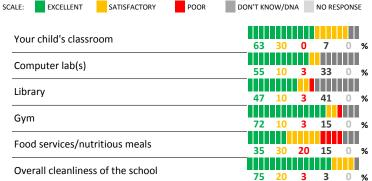
How much do you agree with the following statements about your child's school?





My School's Score	67	STRONG
-------------------	----	--------

How would you rate the quality of the following facilities at your school?



PARENT-TEACHER PARTNERSHIP

that affect the whole school community

support my child in school

My School's Score	27	WEAK

Wiy School's Score	_,		VV L	-111	
How much do you agree with the following statements about your child's					
teacher?					
SCALE: COMPLETELY MOSTLY A LITTLE	NOT AT	ALL	NO F	RESPONSE	
The teacher(s) respects me					
The teacher(s) respects the	78	15	5	3 0	%
The teacher(s) does his or her best to help my cl	hild				
learn	68	15	15	3 0	%
The teacher(s) always has my child's best interes	st in				
mind	65	20	10 !	5 0	%
I am comfortable sharing my concerns with this					
teacher(s)	75	23	3 (0	%
My child can learn a lot from this teacher(s)					ĺ
		17	10	3 0	%
My child will be more successful as an adult bec	ause				
of this teacher(s)	50	25	15 :	7 3	%
The teacher(s) let me know what they are worki	ng				
on in class	55	23	10 1	.0 3	%
The teacher(s) contacts me personally to discuss	s my				
child (strengths, weaknesses)	53	23	23 (3	%
The teacher(s) provides suggestions for how to					

ADDITIONAL ITEMS

400165

School ID -

How much do you agree with the following statements?

SCALE: COMPLETELY MOSTLY A LITTLE	NOT AT ALL NO RESPONSE
I'm happy with my child's summer learning	
opportunities.	30 17 28 10 15 %
I feel like grading practices in this school are fair	
Treet like grading practices in this school are fail	40 30 17 10 3 %
The children at this school respect the school staff	
The children at this school respect the school stair	35 40 15 7 3 %

Network - Charter



23